Pressure Gauges

GA, GB, GC Series





Contents

All Stain	less Steel	Pressure	Gauges	

GA Series	01
Stainless Steel Safety Pressure Gauges	
GB Series	03
Purity Gas Pressure Gauges	
GC Series	05
Dial Range Designators	07

All Stainless Steel Pressure Gauges

GA Series

GA Series all stainless steel pressure gauges are widely used for petroleum, chemical, metallurgy, mining industries, etc. Liquid-filled gauges of GA Series are suitable for applications with corrosive and non-corrosive gaseous and liquid media where there are fluctuating pressures and mechanical vibrations.

Features

- © 2 1/2" (63 mm) and 4" (100 mm) dial sizes available
- O Pressure measurement up to: 15,000 psi
- O Bottom mount, lower-back mount and center-back mount configurations available
- O Liquid-filled configuration available

Technical Data

Accuracy

Dial size: 2 1/2" (63 mm) $\pm 1.6\%$ of span (EN837-1 Class 1.6) Dial size: 4" (100 mm) $\pm 1.0\%$ of span (EN837-1 Class 1.0)

Ranges

Vacuum gauge: Vacuum to 0 psi — Vacuum to 200 psi Positive-pressure gauge: 0 to 15 psi — 0 to 15,000 psi

Working pressure

Dial size: 2 1/2" (63 mm)

Static pressure: 75% full scale Dynamic pressure: 67% full scale Instantaneous pressure: 100% full scale

Dial size: 4" (100 mm)

Static pressure: 100% full scale
Dynamic pressure: 90% full scale
Instantaneous pressure: 130% full scale

Permissible Temperature

Ambient: -4 to 140°F (-20 to 60°C)

Media: Unfilled: 392°F (200°C) maximum

Liquid-filled: -4 to 176°F (-20 to 80°C)

Ingress protection

IP 65

Materials of Construction

Component	Material
End Connection	316 SS
Case	304 SS
Bourdon Tube	316 SS
Dial	Aluminum
Pointer	Aluminum
Lens	Glass

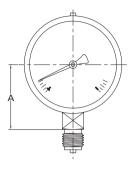


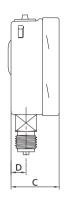
Dimensions

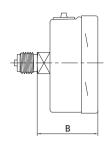
Bottom Mount

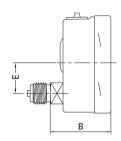
Center-back Mount 2 1/2" (63 mm) dial

Lower-back Mount 4" (100 mm) dial





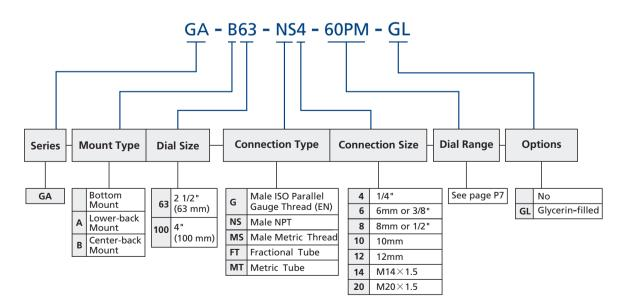




Dial Size in. (mm)	Dimensions, in. (mm)						
	Α	В	С	D	E	F	
2 1/2 (63)	1.65 (41.7)	1.77 (45.0)	1.34 (34.0)	0.43 (11.0)	_	0.55 (14.0)	
4 (100)	2.56 (65.0)	2.56 (65.0)	1.97 (50.0)	0.63 (16.0)	1.14 (29.0)	0.87 (22.0)	

Dimensions are for reference only and are subject to change.

Part Number Description



Note: Most configurations are available but not everyone. If any questions, please contact FITOK Group or our authorized distributors.



Stainless Steel Safety Gauges

GB Series

GB Series pressure gauges with laminated glass are used to measure the pressure of non-viscidity, non-viscous and corrosive gaseous and liquid media. Liquid-filled gauges of GB Series are suitable for applications with fluctuating pressures and mechanical vibrations.

Features

- © 2 1/2" (63 mm) and 4" (100) dial sizes available
- O Pressure measurement up to: 15,000 psi
- O Bottom mount and Lower-back mount configurations available
- O Liquid-filled configuration available

Technical Data

Accuracy

Dial size: 2 1/2" (63 mm) ±1.6% of span (EN837-1 Class 1.6) Dial size: 4" (100) ±1.0% of span (EN837-1 Class 1.0)

Ranges

Vacuum gauge: Vacuum to 0 psi — Vacuum to 200 psi Positive-pressure: 0 to 15 psi — 0 to 15,000 psi

Working pressure

Dial size: 2 1/2" (63 mm)

Static pressure: 75% full scale Dynamic pressure: 67% full scale Instantaneous pressure: 100% full scale

Dial size: 4" (100)

Static pressure: 100% full scale
Dynamic pressure: 90% full scale
Instantaneous pressure: 130% full scale

Permissible temperature

Ambient: -40 to 140°F (-40 to 60°C)

Media: Unfilled: 392°F (200°C) maximum

Liquid-filled: -4 to 140°F (-20 to 60°C)

Ingress protection

IP 65

Materials of Construction

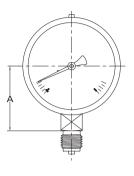
Component	Material
End Connection	316 SS
Case	304 SS
Bourdon Tube	316 SS
Dial	Aluminum
Pointer	Aluminum
Lens	Safty Glass

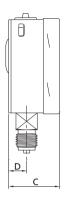


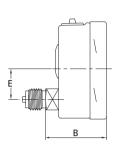
Dimensions

Bottom Mount

Lower-back Mount



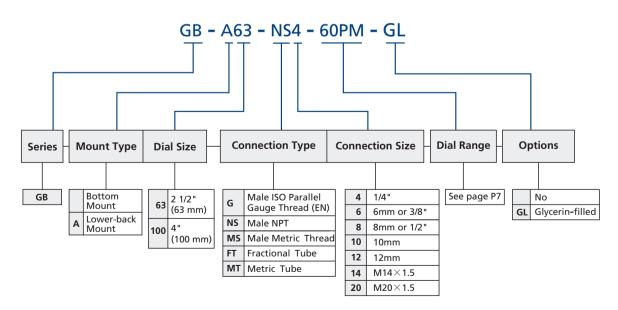




Dial Size in. (mm)	Dimensions, in. (mm)							
	Α	В	С	D	E	F		
2 1/2 (63)	1.64 (41.8)	2.00 (51.0)	1.67 (42.5)	0.67 (17.2)	0.66 (16.7)	0.55 (14.0)		
4 (100)	2.56 (65.0)	2.97 (75.5)	2.32 (59.0)	1.00 (25.5)	1.14 (29.0)	0.87 (22.0)		

Dimensions are for reference only and are subject to change.

Part Number Description



Note: Most configurations are available but not everyone. If any questions, please contact FITOK Group or our authorized distributors.



Purity Gas Pressure Gauges

GC Series

GC Series pressure gauges are clean-type miniature gauges which are suitable for applications with general purity gas, corrosive and non-corrosive gas.

Features

- © 2" (50 mm) dial size available
- O Pressure measurement up to: 6,000 psi
- O Special cleaning with degreasing and deoiling treatment
- O Bottom mount and center-back mount available

Technical Data

Accuracy

 $\pm 2.5\%$ of span (EN837-1 Class 2.5, ASME B40.1 Class B)

Ranges

Vacuum gauge: Vacuum to 0 psi - Vacuum to 200 psi Positive-pressure gauge: 0 to 15 psi - 0 to 6,000 psi

Working pressure

Static pressure: 75% full scale
Dynamic pressure: 67% full scale
Instantaneous pressure: 100% full scale

Permissible temperature

Ambient: -40 to 140°F (-40 to 60°C) Media: 212°F (100°C) maximum

O Ingress protection

IP 54

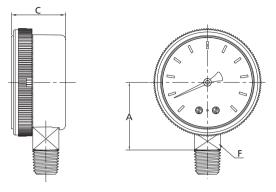
Materials of Construction

Component	Material
End Connection	316L SS
Case	304 SS
Bourdon Tube	316 SS
Dial	Aluminum
Pointer	Aluminum
Lens	Polycarbonate

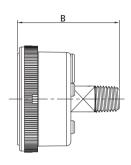


Dimensions

Bottom Mount



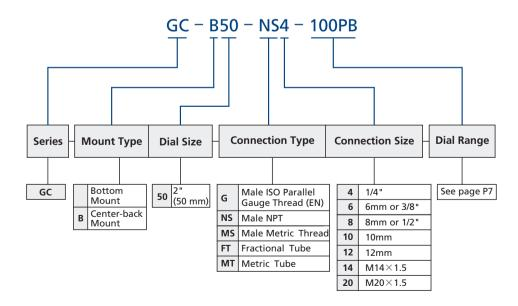
Center-back Mount



Dial Size in. (mm)	Dimensions, in. (mm)					
	Α	В	С	F		
2 (50)	1.95 (49.5)	2.34 (59.5)	1.18 (30.0)	0.55 (14.0)		

Dimensions are for reference only and are subject to change.

Part Number Description



Note: Most configurations are available but not everyone. If any questions, please contact FITOK Group or our authorized distributors.



Dial Range Designators

		Max. Scale		Designator for Dual Dial		Dial in. (mm)		
Min. Scale	psi (primary scale)	Mpa (secondary scale)	Bar (secondary scale)	psi (primary scale) Mpa (secondary scale)	psi (primary scale) Bar (secondary scale)	2" (50)	2 1/2" (63)	4" (100)
	0	0	0	V0PM	VOPB	0	0	0
	15	0.1	1	V15PM	V15PB	0	0	0
Vacuum	30	0.2	2	V30PM	V30PB	0	0	0
-30 in. Hg	60	0.4	4	V60PM	V60PB	0	0	0
	100	0.7	7	V100PM	V100PB	0	0	0
	160	1.0	10	V160PM	V160PB	0	0	0
	200	1.3	13	V200PM	V200PB	0	0	0
	15	0.1	1	15PM	15PB	0	0	0
	30	0.2	2	30PM	30PB	0	0	0
	60	0.4	4	60PM	60PB	0	0	0
	100	0.7	7	100PM	100PB	0	0	0
	160	1.0	10	160PM	160PB	0	0	0
	200	1.3	13	200PM	200PB	0	0	0
	300	2	20	300PM	300PB	0	0	0
	400	2.5	25	400PM	400PB	0	0	0
	600	4	40	600PM	600PB	0	0	0
0	800	5	50	800PM	800PB	0	0	0
	1000	7	70	1000PM	1000PB	0	0	0
	1500	10	100	1500PM	1500PB	0	0	0
	2000	13	130	2000PM	2000PB	0	0	0
	3000	20	200	3000PM	3000PB	0	0	0
	4000	25	250	4000PM	4000PB	0	0	0
	5000	35	350	5000PM	5000PB	0	0	0
	6000	40	400	6000PM	6000PB	0	0	0
	8000	55	550	8000PM	8000PB	Х	0	0
	10000	70	700	10000PM	10000PB	Х	0	0
	15000	100	1000	15000PM	15000PB	Х	0	0

O: available X: unavailable

Notes:

- 1. The selected dial range should be approximately two times the systen working pressure, and the system working pressure should be 25%~75% of the dial range.
- 2. Maximum working pressure is restricted by the end connection.
- 3. Not all the dial ranges and end connections are available for all configurations.
- 4. Primary scale should be taken as a priority than the secondary scale (reference only). Example: If the scale range can reach up to 200 psi, the maximum value for primary scale (psi) is 200, while the maximum value for secondary scale (MPa) shall be 1.3 or 1.4.



FITOK Group

FITOK GmbH (Headquarter)

Sprendlinger Landstr. 115, 63069 Offenbach am Main, Germany Tel.: +49 69 8900 4498 Fax: +49 69 8900 4495

FITOK, Inc.

13843 North Promenade Blvd., Suite 750, Stafford, Texas 77477, USA

Tel.: +1 281 888 0077 Fax: +1 281 582 4051

FITOK Incorporated

Block C, Zone E, Yingtai Industrial Park, Dalang Street, Longhua New District, Shenzhen, 518109, China Tel.: +86 755 2803 2500 Fax: +86 755 2803 2619

FITOK Middle East Oil Equipment Trading LLC

208-209, Makateb Building, P.O.Box 185412, Airport Road, Deira, Dubai, UAE Tel.: +971 4 2959 853 Fax: +971 4 2959 854

info@fitokgroup.com www.fitokgroup.com

FK-IC-GO-03-EN-180608